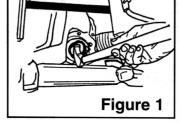
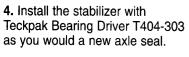
## AXLE STABILIZER BEARING & SEAL BOTH SIDES

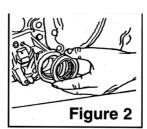
Fits Nissan '82-up, Automatic & Stanza, Pulsar Standard '82-'90

## 93125LRB 15723 Replacement Seal

- 1. Remove the axle.
- 2. Remove the seal (Figure 1).
- 3. Clean the area where the seal was removed. Use Lock-Tite™ sealant when installing, (Figure 2).







5. Before reinstalling the axle, sand the seal surface on the inner c.v. joint (Figure 4), and apply a generous amount of assembly lube or axle grease (Figure 5).

